

# CDKN2C Rabbit mAb

Catalog # AP75847

### **Product Information**

Application WB, IHC-P, IP

Primary Accession P42773

Reactivity Human, Mouse, Rat

**Host** Rabbit

**Clonality** Monoclonal Antibody

Calculated MW 18127

## **Additional Information**

**Gene ID** 1031

Other Names CDKN2C

**Dilution** WB~~1/500-1/1000 IHC-P~~N/A IP~~1/20

Format 50mM Tris-Glycine(pH 7.4), 0.15M NaCl, 40%Glycerol, 0.01% sodium azide and

0.05% BSA.

### **Protein Information**

Name CDKN2C

Synonyms CDKN6


**Function** Interacts strongly with CDK6, weakly with CDK4. Inhibits cell growth and


proliferation with a correlated dependence on endogenous retinoblastoma

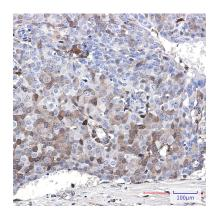
protein RB.

**Tissue Location** Highest levels found in skeletal muscle. Also found in pancreas and heart

## **Images**







Please note: All products are 'FOR RESEARCH USE ONLY. NOT FOR USE IN DIAGNOSTIC OR THERAPEUTIC PROCEDURES'.