

FOXO1A Antibody (monoclonal) (M02)

Mouse monoclonal antibody raised against a partial recombinant FOXO1A. Catalog # AT2099a

Product Information

Application WB, IF, E
Primary Accession Q12778
Other Accession NM_002015
Reactivity Human
Host Mouse
Clonality monoclonal
Isotype IgG2a Kappa

Clone Names 1F11 Calculated MW 69662

Additional Information

Gene ID 2308

Other Names Forkhead box protein O1, Forkhead box protein O1A, Forkhead in

rhabdomyosarcoma, FOXO1, FKHR, FOXO1A

Target/Specificity FOXO1A (NP_002006, 556 a.a. ~ 655 a.a) partial recombinant protein with GST

tag. MW of the GST tag alone is 26 KDa.

Dilution WB~~1:500~1000 IF~~1:50~200 E~~N/A

Format Clear, colorless solution in phosphate buffered saline, pH 7.2.

Storage Store at -20°C or lower. Aliquot to avoid repeated freezing and thawing.

Precautions FOXO1A Antibody (monoclonal) (M02) is for research use only and not for use

in diagnostic or therapeutic procedures.

Background

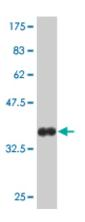
This gene belongs to the forkhead family of transcription factors which are characterized by a distinct forkhead domain. The specific function of this gene has not yet been determined; however, it may play a role in myogenic growth and differentiation. Translocation of this gene with PAX3 has been associated with alveolar rhabdomyosarcoma.

References

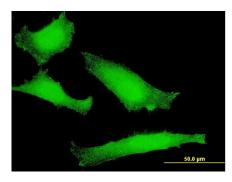
COMMON VARIANTS IN 40 GENES ASSESSED FOR DIABETES INCIDENCE AND RESPONSE TO METFORMIN AND LIFESTYLE INTERVENTIONS IN THE DIABETES PREVENTION PROGRAM. Jablonski KA, et al. Diabetes,

2010 Aug 3. PMID 20682687.Cytosolic FoxO1 is essential for the induction of autophagy and tumour suppressor activity. Zhao Y, et al. Nat Cell Biol, 2010 Jul. PMID 20543840.FoxOs inhibit mTORC1 and activate Akt by inducing the expression of Sestrin3 and Rictor. Chen CC, et al. Dev Cell, 2010 Apr 20. PMID 20412774.Hepatitis C virus differentially modulates activation of forkhead transcription factors and insulin-induced metabolic gene expression. Banerjee A, et al. J Virol, 2010 Jun. PMID 20357092.Advanced glycation end-products affect transcription factors regulating insulin gene expression. Puddu A, et al. Biochem Biophys Res Commun, 2010 Apr 23. PMID 20353756.

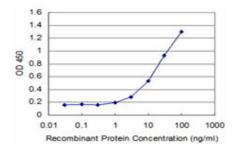
Images



Antibody Reactive Against Recombinant Protein.Western Blot detection against Immunogen (36.74 KDa) .



Immunofluorescence of monoclonal antibody to FOXO1 on HeLa cell . [antibody concentration 10 ug/ml]



Detection limit for recombinant GST tagged FOXO1A is approximately 1ng/ml as a capture antibody.

Please note: All products are 'FOR RESEARCH USE ONLY. NOT FOR USE IN DIAGNOSTIC OR THERAPEUTIC PROCEDURES'.